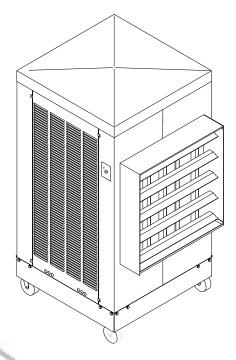
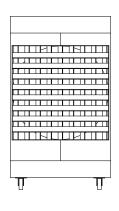
EVAPORATIVE COOUNG EHAP-16

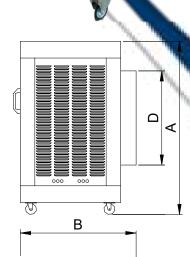
- Water tray (water tank) from stainless steel AISI 304.
- Panels and posts made from PRE-PAINTED STEEL.
- Front deflector with two-way mobile blades
- Manual drainage system.
- Regulation of speed and connection pump switch
- Wheels and handles for portable use

Model	AIRFLOW	ENGINE	VOLTAGE	R.P.M.	AIRFLOW	WEIGHT
	M³/H	POWER KW	INLET		SPEED	KG
EHAP-16	16.000	0,37	II-230-50Hz	920	1,96	95

Model	A	В	U	DxE
EHAP-16	1.825	1.235	900	892x892







ШО

O ESIVENT